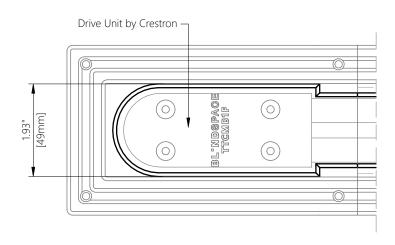
# Blindspace TrackTrim®

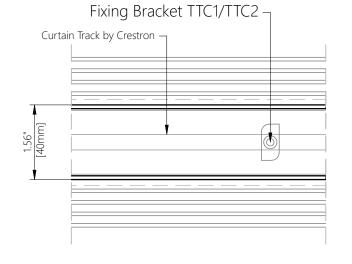
for CRESTRON CSS-DRAPERY Curtain Track with motor end and return end

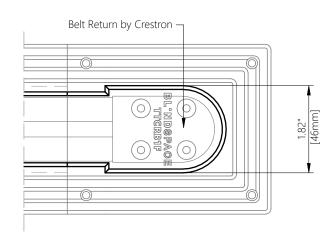
# MOTOR BOX TTCMB1F

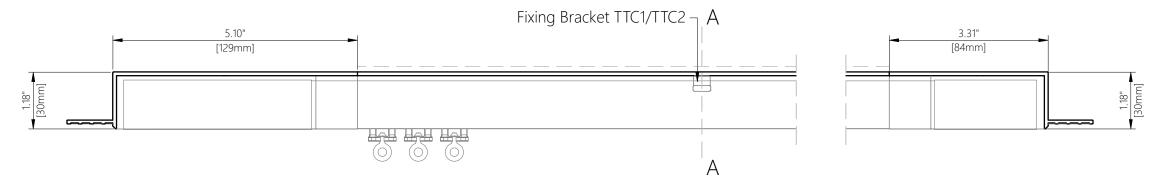
## TRACK PROFILE TT1F/TT2F

### **RETURN BOX TTCRB1F**









6"-1' scale

### FIXING BRACKET

TTC1/TTC2 - Fixing Bracket

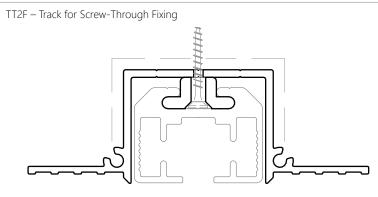




Fixing Brackets for drapery track, TTC1 for TT1F TrackTrim profile , TTC2 for TT2F TrackTrim profile .

# TT1F – Track with Screw Channel, possible Screw-Through Fixing

# SECTION A-A TT2F PROFILE (OPTIONAL)



1"-1' scale full scale

SECTION A-A TT1F PROFILE

Product	Blindspace TrackTrim
Description	Recessed profiles to house curtain tracks.
Curtain size	Please see size chart and supplier details for curtain such as max. length and weight.
Finishes	White to be plastered in and decorated at site to match ceiling.
Material	Track EN 6063 T6, End set PLA Thermoplastic Polyester
Optional accessories	Curve Sections for bent tracks Long Splice Pins for joining
Track length	6'-74" [2000mm] Cut to size for shorter lengths. Spliced together for longer lengths.
Installation	Please refer to Sample Installation Drawings available both in PDF and DWG at blindspace.com Tracks to be fixed with countersunk screws every 7.87" [200mm] through back (and both flanges when available) into appropriate backing. Scrim tape to be used on flanges. Finished plaster level to be flush with chamfered edge. Allow 0.12" [3mm] recess space for ease of installation, shown in dash line around tracks
Print date	2023/07/07
Page size	ISO A3 420x297
Print file	blindspace tracktrim with crst css [inch].dwg